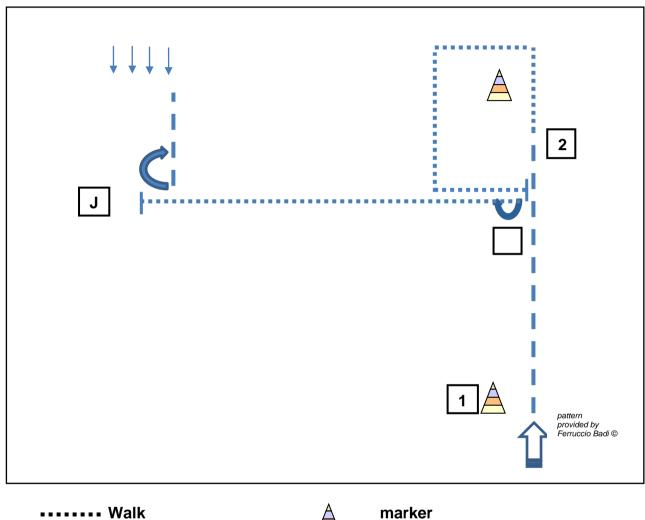

Bonfire Star Challenge Western Show 27 April

PATTERN: SHOWMANSHIP at Halter

ALL BREED Showmanship All Ages/ 9295 NSBA Open 1-2yr Showmanship (NSBA Cup)

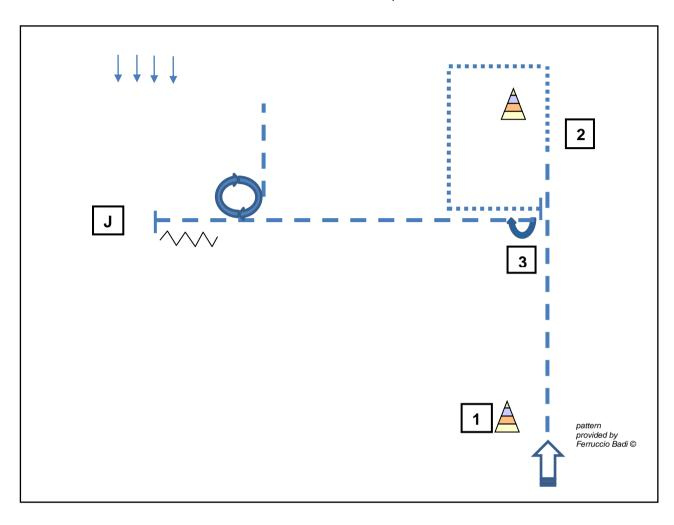


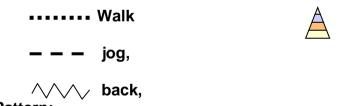


- 1. Set up at the marker 1, jog and break to wall before the marker 2,
- 2. walk 3 corners and stop
- 3. 180° pivot and walk to the judge,
- 4. stop and set up
- 5. Inspection,
- **6.** At the dismissal 90° and jog in line,

PATTERN: SHOWMANSHIP at Halter # YSH1

YSH1 Youth Showmanship 18 & Under





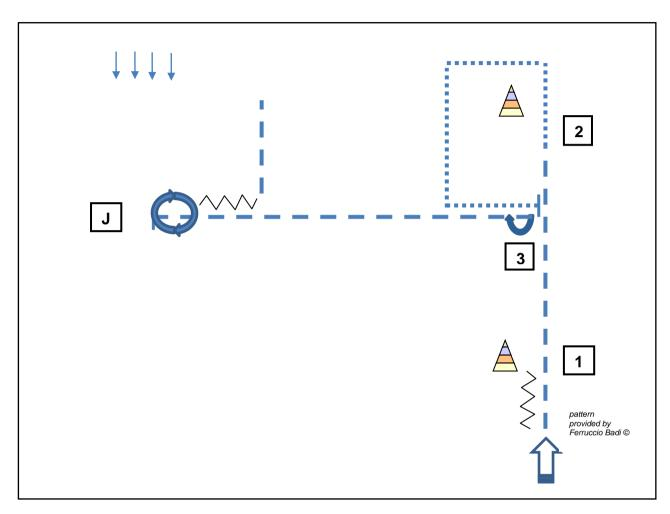
- Pattern:
 - 1. Set up at the marker 1, jog and break to wall before the marker 2,

marker

- 2. walk 3 corners and stop
- 3. 180°pivot and jog to the judge
- 4. stop and set up
- 5. Inspection,
- 6. At the dismissal back one length and 450° pivot
- 7. jog in line,

PATTERN: SHOWMANSHIP at Halter

ASH1 Amateur Showmanship All Ages + ABSH SPB Amateur Showmanship AA/ 9299 NSBA Showmanship Non Pro



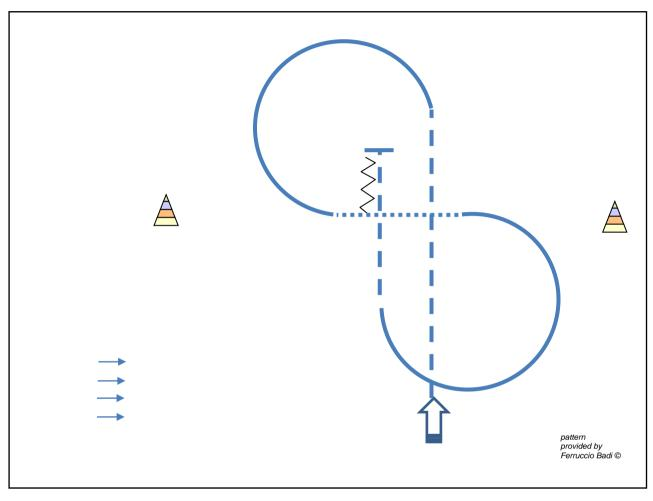
marker



- 1. Set up at marker back one length,
- 2. jog and break to wall before the marker 2,
- 3. walk 3 corners and stop
- **4.** 180°pivot and jog to the judge
- 5. stop and set up
- 6. Inspection,
- 7. At the dismissal perform a 360° pivot and back one horse lenght,
- 8. 90° turn and jog in line,

PATTERN: Hunt Seat Equitation

ALL BREED Hunt Seat Equitation All Ages/ YEE1 Youth Hunt Seat Equitation 18 & under



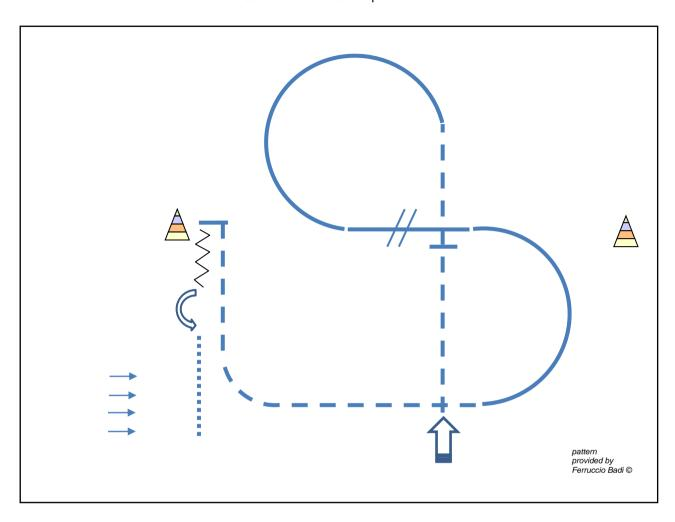




- 1. Set up, trot on the right diagonal
- 2. left lope ¾ of circle
- 3. walk several steps
- 4. right lope ¾ of circle
- 5. trot on the left diagonal
- 6. stop and back till the center line and drop reins to the horse
- 7. at the judge dismissal trot in line

PATTERN: Hunt Seat Equitation

AHS1 Amateur Hunt Seat Equitation All Ages + ABHS SPB Amateur Hunt Seat Equitation All Ages/ 9289 NSBA Hunt Seat Equitation Non Pro



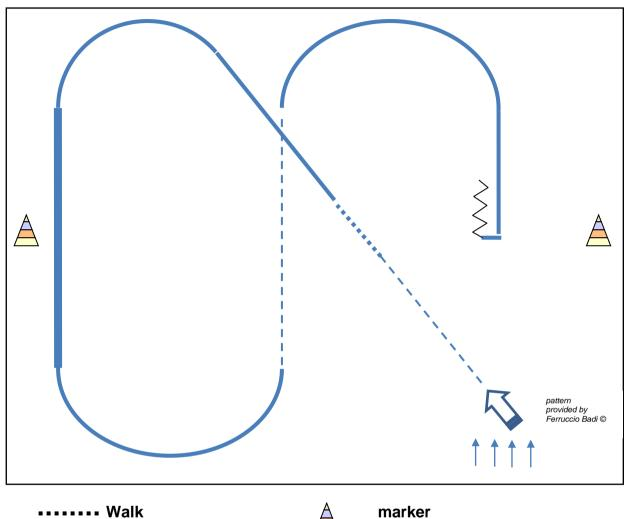


$\wedge \wedge \wedge \wedge$ back,

- 1. Set up, posting trot on the left diagonal
- 2. halt for 3 second then posting trot on the right diagonal
- 3. Left Hand Gallop 3/4 of circle, sit when in line
- 4. change lead in the center simple or flying
- 5. right lead canter 1/2 circle
- 6. post trot on left diagonal till the corner then
- 7. sit trot till the middle, stop
- 8. back one horse length,
- 9. at the judge dismissal, perform a left 180° pivot on the forelegs and walk in line

PATTERN: Western Horsemanship

ALL BREED Western Horsemanship All Ages



lope

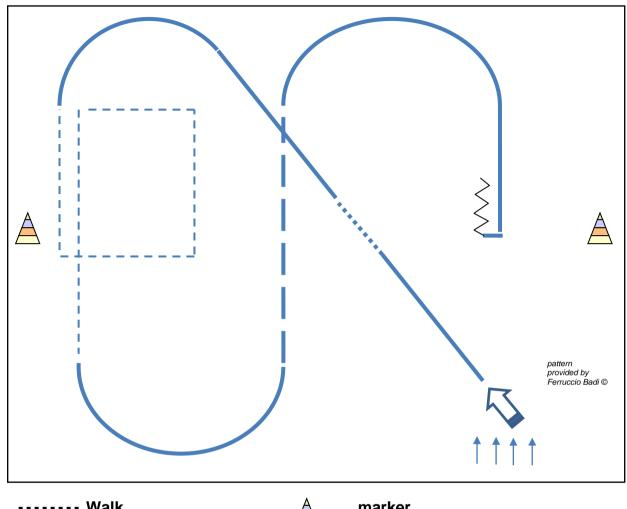



 $\wedge \wedge \wedge \wedge$ back,

- 1. Set up, start at jog, walk few step at the center,
- 2. left lope
- 3. extend the lope in line and collect to a regular lope in the turn
- 4. break down to the jog
- 5. take the right lope on the turn and stop on the center line
- 6. back 1 horse length,
- 7. At the dismissal jog in line,

PATTERN: Western Horsemanship

YH1 Youth Western Horsemanship 18 & Under / AH1 Amateur Western Horsemanship All Ages + ABHM SPB Amateur Western Horsemanship All Ages



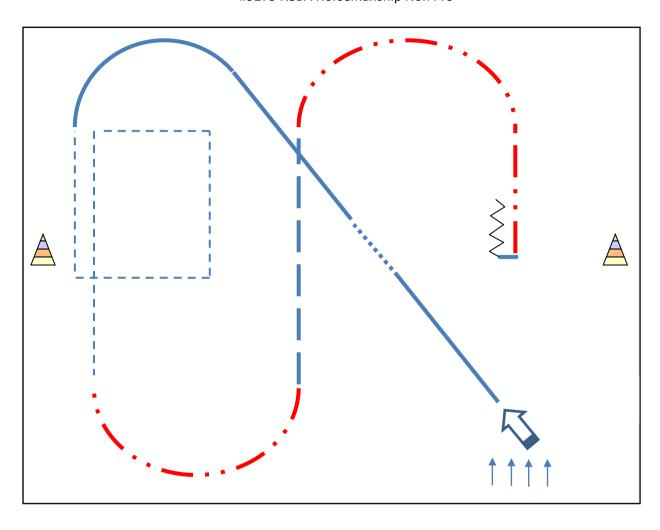




- 1. Set up, start at right lope, walk few step at the center,
- 2. left lope
- 3. jog a square
- **4.** lope in the turn
- 5. break down to extended jog
- 6. take the right lope on the turn and stop on the center line
- 7. back 1 horse length,
- 8. At the dismissal jog in line

PATTERN: Western Horsemanship

#9279 NSBA Horsemanship Non Pro

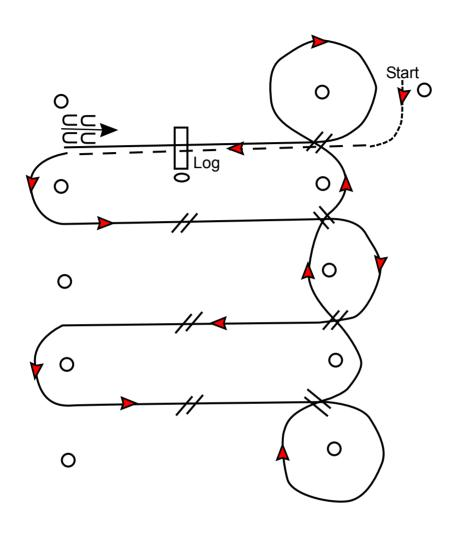




- 1. Set up, start at right lope, walk few step at the center,
- 2. left lope
- 3. jog a square
- 4. counter lope in the turn
- **5.** break down to extended jog
- 6. take the counter lope on the turn and stop on the center line
- 7. back 1 horse length
- 8. At the dismissal jog in line

Pattern: Western Riding Pattern nr 2

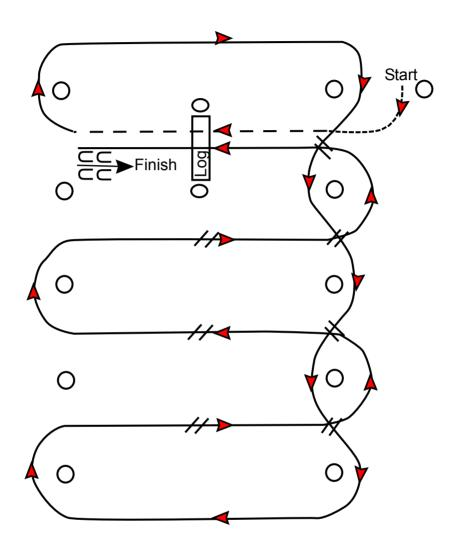
ALL BREED Western Riding All Ages



- 1. Walk, transition to jog, jog over log
- 2. Transition to lope
- 3. First crossing change
- 4. Second crossing change
- 5. Third crossing change
- 6. Circle and first line change
- 7. Second line change
- 8. Third line change
- 9. Fourth line change and circle
- 10. Lope over log
- 11. Lope, stop and back

Pattern: Western Riding Pattern nr 4

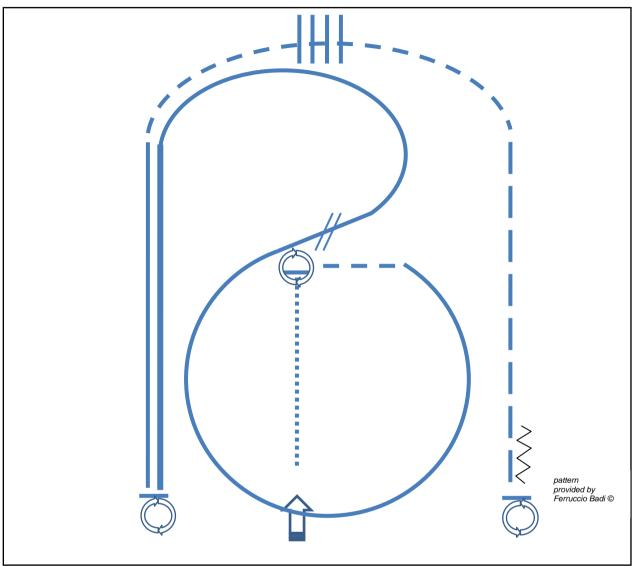
WR1 Western Riding All Ages + BWR1 SPB Western Riding All Ages



- 1. Walk, transition to jog, jog over log
- 2. Transition to lope, lope to right around end
- 3. First line change
- 4. Second line change
- 5. Third line change
- 6. Fourth line change
- 7. First crossing change
- 8. Second crossing change
- 9. Third crossing change
- 10. Lope over log
- 11. Lope, stop and back

PATTERN: RANCH RIDING

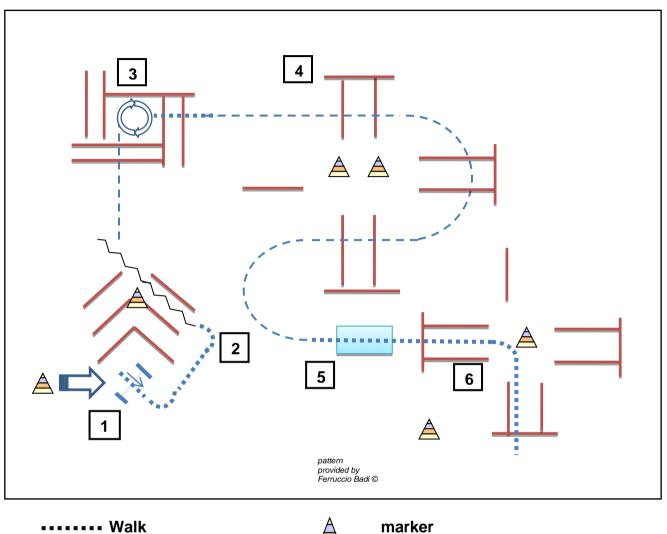
ALL BREED Ranch Riding All Ages




- Walk
- stop and 1 ¼ turn to the right
- trot
- right lead lead lope
- chance lead
- left lope
- Extended lope
- stop
- 1 ½ turn to the right
- right lop and break to trot and over the logs
- Extended trot and stop
- 1 turn to the left
- back one length

PATTERN: In Hand Trail

ALL BREED 1-2-3 year old In Hand Trail

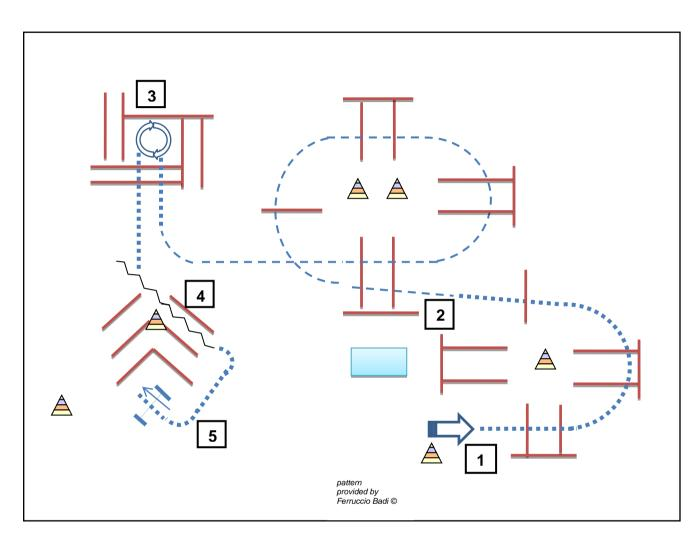




- 1. ready to the marker, gate
- 2. walk turn and back between the poles till out
- 3. turn and jog over into the box in the box 450° to the right, exit at walk
- **4.** jog over the poles
- **5.** walk the bridge
- 6. walk in and over the poles

PATTERN: In Hand Trail

IHT3 Yearling & 2 yr-old In Hand Trail + BIH3 SPB Yearling & 2 yr-old In Hand Trail

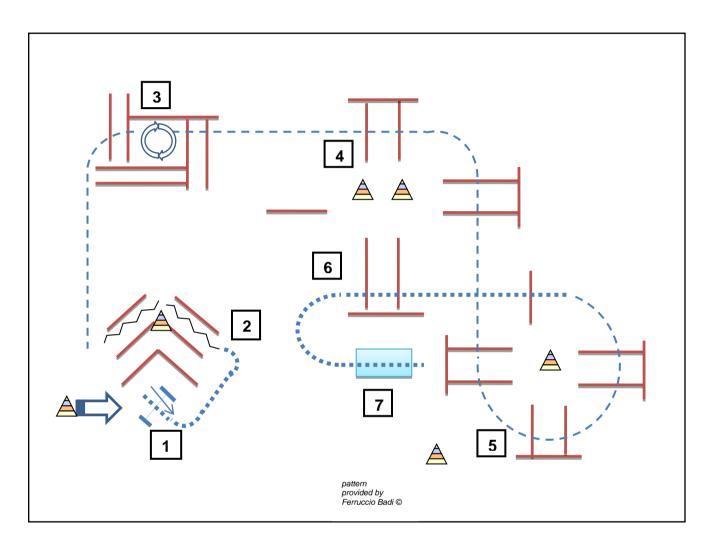




- 1. ready to the marker, walk over
- 2. jog over,
- 3. walk over into the boxes and perform 1 1/2 turn to the right and walk over out,
- **4.** walk turn and back in between the poles
- 5. walk and gate,

PATTERN: In Hand Trail

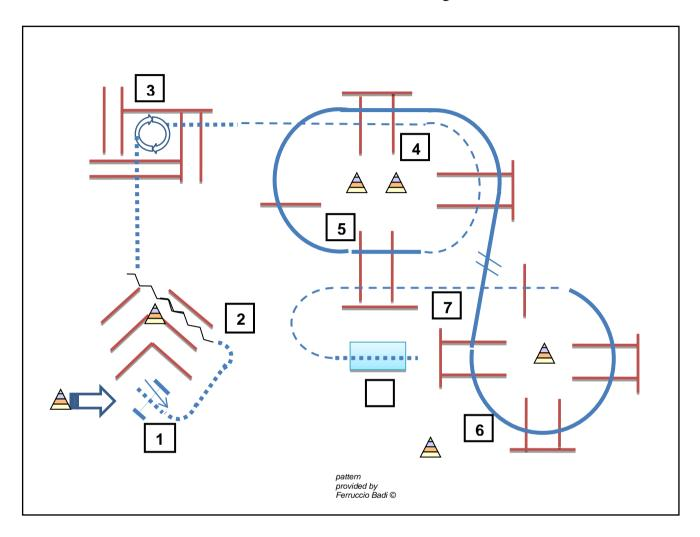
9285 NSBA Open 1-2yr Trail in Hand Open (NSBA Cup)






- 1. ready to the marker, gate
- 2. walk and back "L"
- 3. jog over and into the box, 1 turn to the right, jog out
- 4. jog over
- 5. jog over
- 6. walk over
- 7. walk the bridge

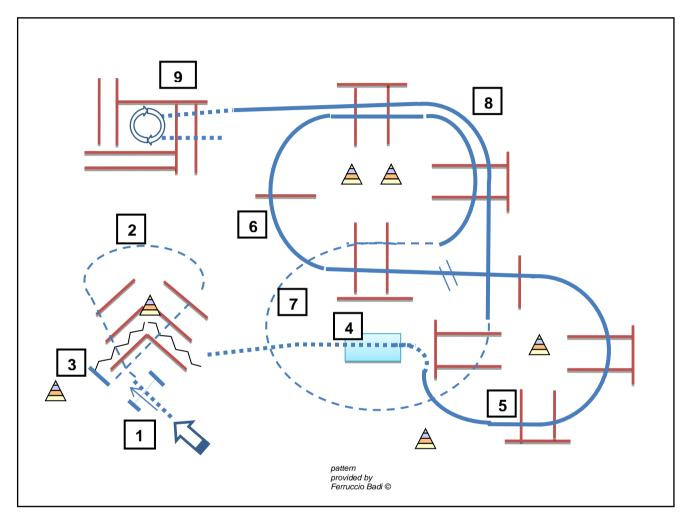
ALL BREED Trail AA All Ages





- 1. ready to the gate, walk the gate,
- 2. back
- 3. walk over an into the box, 450 righ turn, walk over an out
- 4. jog over
- 5. right lope over, change lead (simple or flying)
- 6. left lope over
- 7. jog over
- 8. walk the bridge

YT1 Youth Trail 18 & Under / AT1 Amateur Trail All Ages + ABT SPB A Trail All Ages / 9281 NSBA Non Pro Trail

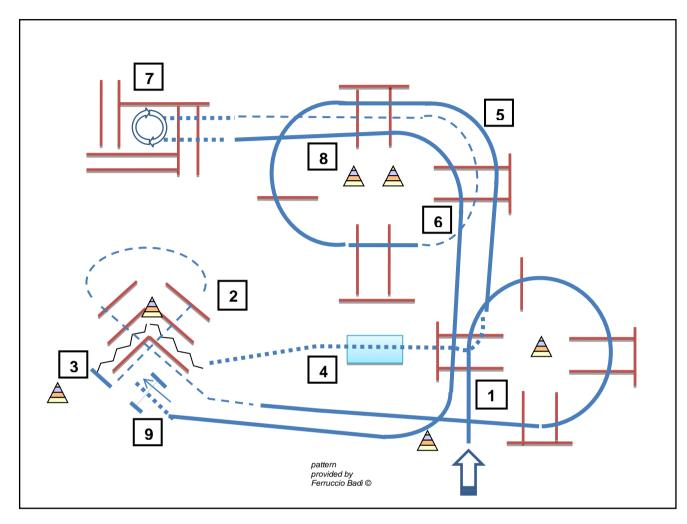




$\wedge \wedge \wedge \wedge$ back,

- 1. gate
- 2. jog over, stop
- 3. adjust the horse back "L" between the logs
- 4. walk the bridge,
- 5. left lope over, change lead simple or flying
- 6. right lope over
- 7. jog over
- 8. left lope over
- 9. walk over and enter the box, 1 ½ turn to the left, walk over

TRL1 Open Trail All Ages + BT1 SPB Trail All Ages

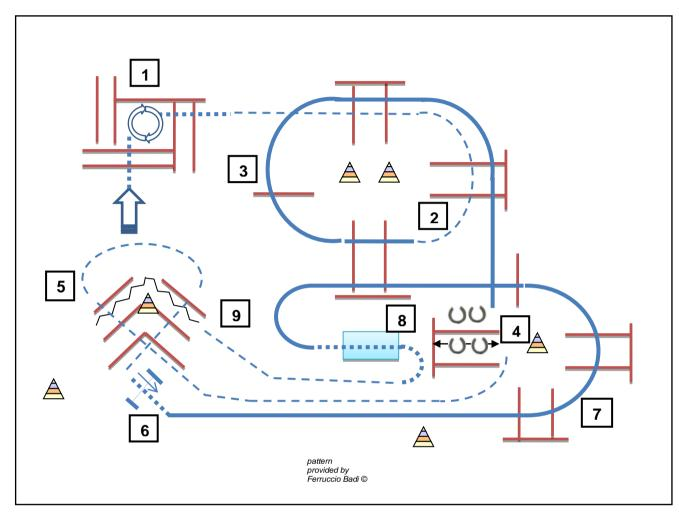






- 1. ready to the marker, right lope over
- 2. jog over, stop
- 3. adjust your horse and back "L" between the logs
- 4. walk the bridge, and walk over
- 5. lope over
- 6. jog over
- 7. walk over and enter the box, 1 ½ turn to the right, walk over
- 8. lope over
- 9. gate

9280 NSBA Open Trail







- 1. walk over and enter the box, 1 1/4 turn to the right, walk over
- 2. jog over
- 3. right lope over, stop
- 4. side pass right and left
- 5. jog over
- 6. gate
- 7. left lope over
- 8. walk the bridge, and walk over
- 9. jog, turn and back "L"